
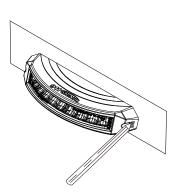
INSTALLATION INSTRUCTIONS



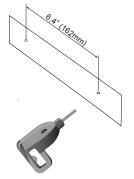
Intersector LED lighthead C9

- Optimized LED reflectors maximize warning lights.
- Specially designed reflector amplifies and throws light, offers 180 degree output
- The perfect angle to increase visibility at intersections
- Tiny size, aluminum base.
- Includes Surface Mount and Bracket Mount options.

Surface Mount



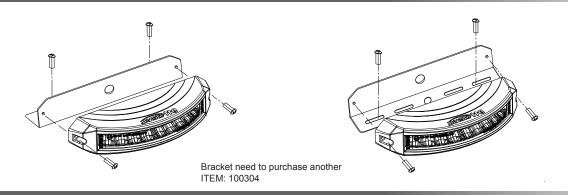
① Determine the mounting locations for the LED module



② Drill 2 holes on the mounting surface "

- ③ Install the LED module on the mounting surface by 2 screws

Bracket Mount



MOUNTING

• TO + 12-24DC (fuse @ 3A)

TO Chassis Ground

- - Group1 Heads: (wiring-White connected to RED) will flash together
 - Group2 Heads: (wiring-White not connected to RED) will flash together

RED

BLACK

Group1 Heads will alternate with Group2 Heads



Connect YELLOW wires of all heads together for synchronization

