

VCA Headquarters I The Eastgate Office Centre Eastgate Road Bristol, BS5 6XX United Kingdom

 Switchboard:
 +44 (0) 117 951 5151

 Direct line:
 +44 (0) 117 952

 Main Fax:
 +44 (0) 117 952 4103

 Email:
 enquiries@vca.gov.uk

 Web:
 www.vca.gov.uk

Your Reference:

Date: 20 JANUARY 2011

Dear

MANUFACTURER OR ACCREDITED AGENT: DONG GUAN JIA HONG AUTO ACCESSORIES CO. LTD.

ECE REGULATION/EEC DIRECTIVE:

Job No.Vehicle Type/ComponentKSL229881JS-11303 / Grouped lamp

 Approval No.
 Index Rev. No.

 E11 7R -025619

 E11 87R-005619

ECE R7.02, ECE R87.00

1. This vehicle type/component has been tested and meets the requirements of the above ECE Regulation/EEC Directive. I enclose a set of approval documents, comprising the approval, test report and your documentation duly authenticated.

2. If you think there are any errors in the enclosed package, please contact Andrew Meadows, telephone 0117 952 4187, e-mail <u>andrew.meadows@vca.gov.uk</u> Patricia Britton, telephone 0117 952 4171, e-mail <u>pat.britton@vca.gov.uk</u> immediately. Please be aware that from the date of issue we have a three week holding period, any corrections required after this time will need to be corrected via an extension, index revision or correction 1 certificate, as appropriate.

### **ROAD TRAFFIC ACT 1988 - SECTION 80**

3. The Secretary of State for Transport authorises, under section 80 of the Road Traffic Act 1988, the above manufacturer or accredited agent to apply to the motor vehicle type/part specified, the appropriate mark designated in the Motor Vehicles (Designation of Approval Marks) Regulations 1979, as amended. The conditions attached to this authorisation are set out overleaf.

4. If this approval/extension results in a change being needed to a vehicle information document issued under the goods vehicle or passenger car national type approval scheme, you should notify us (i.e. submit a 'notifiable alteration') as soon as possible, using the address VCA (Whole Vehicle), Room 1.2, The Eastgate Office Centre, Eastgate Road, Bristol BS5 6XX.

5. VCA is continually scrutinising the quality of the service it provides to customers, in order to discover more ways in which the standard can be improved. If you have a specific complaint concerning the way this job has been dealt with, our customer services leaflet gives guidance on the best approach. If you would like a copy, please contact the undersigned.

Yours sincerely

Product Certification



LISON OF SABLED

VCA Midlands Centre Nuneaton, Warwickshire, UK Switchboard: +44 (0)247 632 8421 Fax: +44 (0)247 632 9276 Email: enquiries@vca.gov.uk

VCA Millbrook Centre Millbrook, Bedford, UK Telephone: +44 (0)1525 408466 Email: millbrook@vca.gov.uk

VCA North America Northville, Michigan, USA Switchboard: +1 248 4680151 Main Fax: +1 248 3499261 Email: general@vcana.com Web: www.vcana.com

Ohio office Ashland, Ohio, USA Telephone: +1 419 207 8123 Faxc +1 419 207 1193 Emall: c.gepper@vcana.com Web: www.vcana.com

VCA East Asia

Naka-ku, Nagoya, Japan Telephone: +81 52 683 8831 Fax from Europe: +44 (0) 870 123 3704 Fax from Eart Asia: +81 (0) 6 7500 1280 Email: enquiries @vca-asia.jp Web: www.vca-asia.net

VCA Malaysia Selangor, Malaysia Telephone: +6 037 494 022| or +6 037 494 4868 Fax: +6 037 494 0225 Email: paultownendsca@myjaring.net

VCA China Beijing Telephone: +8610 852 830 91/2/3 Fax: +8610 852 830 97

### 1. CONDITIONS

1.1 This Approval may be withdrawn at any time and while held is subject to the following conditions.

### 2. CONDITIONS OF MOTOR VEHICLE PARTS

2.1 The holder of this approval shall put the approval mark described in the Motor Vehicles (Designation of Approval Marks) Regulations 1979 as amended only on Motor Vehicle Parts that:

a. Have been manufactured, assembled or completed in factories under his control and

b. Conform in all material respects with the samples, which were tested before this approval was issued.

2.2 The holder of this approval shall mark his products in the manner set out in the relevant Regulation/Directive as given in the Motor Vehicles (Designation of Approval Marks) Regulations 1979 as amended together with:

a. The approval number allocated by the Secretary of State for Transport.b. His name or trademarkc. Any other markings specified in the

appropriate international Regulation2.3 The holder of this approval shall be

prepared at any time to satisfy Department for Transport officials or agents of the Department, that the quality of the part being produced and marked or intended to be by him with the approval marking conforms in all material respects with that of the samples tested as the International Regulation requires.

2.4 The holder of this approval undertakes to admit duly authorised officials or agents of the Department at all reasonable times to any premises in which parts marked or intended to be marked are being manufactured, assembled or stored and to permit any such official or agent to inspect parts and all records relating to them and their production processes.

2.5 This approval may be suspended or withdrawn by the Secretary of State for Transport at any time without any particular length of notice being given and in the event of that being done the holder will absolve the Secretary of State from any claim for damages or compensation.

### 3. CONDITIONS FOR MOTOR VEHICLES

3.1 The holder of this approval shall put the approval mark described in the Motor Vehicles (Designation of Approval Marks) Regulation 1979 as amended only on Motor Vehicles fitted with Motor Vehicle parts which Motor Vehicles as fitted with such parts conform with the type of Motor Vehicle approved by as on behalf of the Secretary of State for Transport and only on Motor Vehicles that:

a. Have been manufactured, assembled or completed in factories under his control and

b. Conform in all material respects with the type of Motor Vehicle, which was tested before an approval certificate was issued.

3.2 The holder of this approval shall mark motor vehicles of the type approved. In the matter set out in the relevant Regulation/Directive using the authorised approval mark as given in the Motor Vehicles (Designation of Approval Marks) Regulation 1979 as amended together with the approval number allocated by the Secretary of State for Transport.

3.3 The holder of this approval shall mark Motor Vehicles of the type approved in the manner set out in the relevant Regulation annexed to the United Nations agreement of 1958 as amended using the authorised approval mark which comprises a capital letter E followed by the number 11 within a circle together with the approval number allocated by the Secretary of State for Transport.

3.4 The holder of this approval shall be prepared at any time to satisfy Department for Transport officials or agents of the Department that Motor Vehicles of the type approved which have been produced and marked or that are intended to be marked by him conform in all material respects with the type of vehicle approved.

3.5 The holder of this approval undertakes to admit duly authorised officials or agents of the Department at all reasonable times to any premises in which the Motor Vehicles of the type approved which have been or are intended to be marked are manufactured, assembled or stored and to permit any such official or agent to inspect the Motor Vehicles and all records relating to them and their production processes.

3.6 This approval may be suspended or withdrawn by the Secretary of State for Transport at any time without any particular length of notice given and in the event of that being done the holder will absolve the Secretary of State from any claim for damages or compensation.





VCA Headquarters 1 The Eastgate Office Centre Eastgate Road Bristol, BS5 6XX United Kingdom

Switchboard: +44 (0) 117 951 5151 Main Fax: +44 (0) 117 952 4103 Email: <u>enquiries@vca.gov.uk</u> Web: <u>www.vca.gov.uk</u>

### THE UNITED KINGDOM VEHICLE APPROVAL AUTHORITY



COMMUNICATION CONCERNING THE APPROVAL GRANTED <sup>(1)</sup>/ APPROVAL EXTENDED <sup>(1)</sup>/ APPROVAL REFUSED <sup>(1)</sup>/ APPROVAL WITHDRAWN <sup>(1)</sup>/ PRODUCTION DEFINITELY DISCONTINUED <sup>(1)</sup> OF A TYPE OF DEVICE PURSUANT TO REGULATION NO. 7.02

Approval No: 07R - 025619

Extension No: Not applicable

- 1. Trade name or mark of the device: JUST TOP
- 2. Manufacturer's name for the type of device: JS-11303(Grouped lamp)
- 3. Manufacturer's name and address: Dong Guan Jia Hong Auto Accessories Co., LTD., YangKengTang Village DaLang Town, DongGuan City, GuangDong Province, P.R.China
- 4. If applicable, name and address of the manufacturer's representative: Not applicable
- 5. Submitted for approval on: 10 January 2011
- 6. Technical service responsible for conducting approval tests: Vehicle Certification Agency
- 7. Date of report issued by that service: 10 January 2011
- 8. Number of report issued by that service: KSL229881(5619)
- 9. Concise description:

By category of lamp: A for front position lamp

For mounting either outside or inside or both: <sup>(1)</sup>

Colour of light emitted: red/white (1)

Number, category and kind of light source(s): 18 LEDs, Non-replaceable light source

Voltage and wattage: 12V-0.5W / 24V-0.6W

KSL229881

Light source module specific identification code: Not applicable

Only for installation on  $M_1$  and/or  $N_1$  category vehicles: yes/ no <sup>(1)</sup>

Only for limited mounting height of equal to or less than 750 mm above the ground: yes/no  $^{\left(1\right)}$ 

Geometrical conditions of installation and relating variations, if any: Not applicable

Application of an electronic light source control gear/variable intensity control: Not applicable

- (a) being part of the lamp: yes/no<sup>(1)</sup>
- (b) being not part of the lamp: yes/no<sup>(1)</sup>

Input voltage(s) supplied by an electronic light source control gear/variable intensity control: Not applicable

Electronic light source control gear/variable intensity control manufacturer and identification n umber (when the light source control gear is part of the lamp but is not included into the lamp body): Not applicable

Variable luminous intensity: yes/no (1)

- 10. Position of the approval mark: On the lens
- 11. Reason(s) for extension (if applicable): Not applicable
- 12. Approval GRANTED/REFUSED/EXTENDED/WITHDRAWN<sup>(1)</sup>
- 13. Place: BRISTOL
- 14. Date: 20 JANUARY 2011
- 15. Signature:

8ten-

A. W. STENNING Head of Technical and Quality Group

16. The list of documents deposited with the Administrative Service which has granted approval is annexed to this communication and may be obtained on request.

(1) Strike out what does not apply





VCA Headquarters 1 The Eastgate Office Centre Eastgate Road Bristol, BS5 6XX United Kingdom

Switchboard: +44 (0) 117 951 5151 Main Fax: +44 (0) 117 952 4103 Email: <u>enquiries@vca.gov.uk</u> Web: www.vca.gov.uk

# E11

### THE UNITED KINGDOM VEHICLE APPROVAL AUTHORITY

COMMUNICATION CONCERNING THE APPROVAL GRANTED <sup>(1)</sup>/ APPROVAL EXTENDED <sup>(1)</sup>/ APPROVAL REFUSED <sup>(4)</sup>/ APPROVAL WITHDRAWN <sup>(4)</sup>/ PRODUCTION DEFINITELY DISCONTINUED <sup>(1)</sup> OF A TYPE OF DAYTIME RUNNING LAMP PURSUANT TO REGULATION NO: 87

Approval No: 87R-005619

Extension No: Not applicable

- 1. Trade name or mark of the device: JUST TOP
- 2. Manufacturer's name for the type of device: JS-11303(Grouped lamp)
- 3. Manufacturer's name and address: Dong Guan Jia Hong Auto Accessories Co., LTD., YangKengTang Village DaLang Town, DongGuan City, GuangDong Province, P.R.China
- 4. If applicable, name and address of the manufacturer's representative: Not applicable
- 5. Submitted for approval on: 10 January 2011
- 6. Technical service responsible for conducting approval tests: Vehicle Certification Agency
- 7. Date of test report issued by that service: 10 January 2011
- 8. Number of test report issued by that service: KSL229881(5619)
- 9. Concise description:

By category of lamp: RL for daytime running lamp

Number, category and kind of light source(s): <sup>(2)</sup> 18 LEDs, Non-replaceable light sources

Voltage and wattage: 12V-5W / 24V-6W

Application of an electronic light source control gear: Not applicable

- being part of the lamp yes/no (1)

KSL229881



- being not part of the lamp yes/no<sup>(1)</sup>

Input voltage supplied by an electronic light source control gear: Not applicable

Electronic light source control gear manufacturer and identification number (when the light so urce control gear is part of the lamp but is not included into the lamp body: Not applicable

- 10. Position of the approval mark: On the lens
- 11. Reason(s) for extension (if applicable): Not applicable
- 12. Approval GRANTED/EXTENDED/REFUSED/WITHDRAWN<sup>(1)</sup>
- 13. Place: BRISTOL
- 14. Date: 20 JANUARY 2011
- 15. Signature:

Ster

A. W. STENNING Head of Technical and Quality Group

- 16. The following documents, bearing the approval number shown above, are available on request:
- (1) Strike out what does not apply.
- (2) For daytime running lamps with non-replaceable light sources indicate the number and total wattage of the light sources used.



# 1. Specification data

Туре		JS-11303(Grouped lamp)		
Function		Daytime running lamp	Front Position Lamp	
Emitted colour		White	White	
Rated	Voltage	12V/24V		
	Wattage	12V-5W / 24V-6W	12V-0.5W / 24V-0.6W	
Applicable Regulation (ECE)		R87.00 RL	R7.02 Category A	
Light Source		18 LEDs, Non-replaceable light source	18 LEDs, Non-replaceable light source	
Location of	Light	Rated Voltage and Wattage		
marking	source	12V-5W / 24V-6W	12V-0.5W / 24V-0.6W	
		Marked on the back		
	Trade mark	JUST TOP	Marked on lens	
Approval mark		Marked on the lens		

# 2. Construction and material

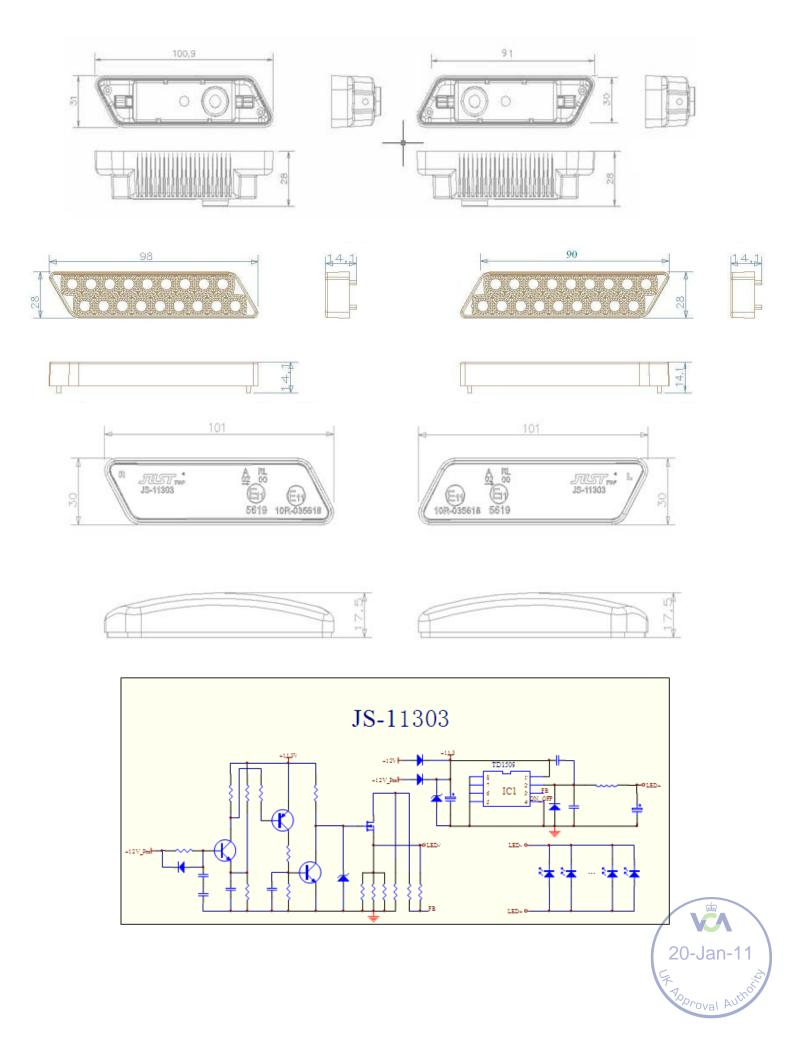
Construction	Material	Remarks
Lens	Plastic (Thermoplastic resin)	
Housing	Metal(Aluminium)	
Reflector	Electroplated Silver ( coating )	
Electrical wiring	Copper covered with insulation	

 3. Name and address of manufacturer
 Dong Guan Jia Hong Auto Accessories Co., LTD., YangKengTang Village DaLang Town, DongGuan City, GuangDong Province, P.R.China
 4. Name and address of representative of
 Not applicable

 Name and address of representative of manufacturer

This information document consists of 2 pages.







Vehicle Certification Agency, 1 The Eastgate Office Centre Eastgate Road, Bristol, BS5 6XX, United Kingdom. Telephone: +44 (0) 117 951 5151 Fax: +44 (0) 117 952 4103 Email: <u>enquiries@vca.gov.uk</u> www.vca.gov.uk

### **TEST REPORT: Side(Position), Rear, Stop lamps** Regulation 7.02

REPORT/JOB NUMBER: KSL229881(5619)

TEST DETAILS	
Location of Test	Shanghai Vehicle Inspection Centre
Date of Test	10 January 2011
VCA Representative	Sung-Wook Yoon
Manufacturer's Representative	Mr. Wang
Reason for Test	New Approval

MANUFACTURER DETAILS	
Manufacturer's Name	Dong Guan Jia Hong Auto Accessories Co., LTD.
Manufacturer's Address	YangKengTang Village DaLang Town, DongGuan City,
	GuangDong Province, P.R.China
Model Type & description	JS-11303(Grouped lamp)
Category	A for front position lamp
CONCLUSION	The above mentioned component was tested in accordance with

The above mentioned component was tested in accordance with ECE Regulation 7.02 Side(Position)/ Rear/ Stop lamps was found to comply in all respects

Signature:

Name: S.W. Yoon Position: Type Approval Engineer Date: 10 January 2011

LIST OF ANNEXES				
ANNEX	No of PAGES	SUBJECT		
1	1	E-mark photo		
2	-			
3	-			
4	-			





### **TEST SPECIFICATION AND WORST CASE RATIONALE**

Grouped lamp with front position lamp and daytime running lamp. 12V and 24V can be used. Test was done using 24V for worst case.

Tests required (if more than one is applicable)

• Required tests depend on R7.02

MANUFACTURER'S DOCUMENTATION

Manufacturer's documentation is complete and reflects the agreed specification for the	Yes
component tested and covers all variants and versions agreed in the worse case	
rationale	

# FACILITY AND EQUIPMENT CHECKS

1	Generic Risk assessment followed	Insert RA identifier here		N/A
	OR Specific Risk assessment completed	l and stored in ele	ectronic job folder	N/A
2	Facilities and test equipment are app Brief description of test equipment: S	•		Yes

3 Calibration certificates checked and valid, recorded in the following table

Equipment	Make/Type/Serial No.	Calibration date
Photometric	GO-H 1400	2010.02.24.
Colour test equipment	Spectra Richard Photometer / 1980B-SC	2010.02.24.



Yes



Paragraph	Requirement	Complies (Yes,No,N/A)
6., Annex 1	Category of side(position), rear, stop lamps	
• , , , •	Front position (side) lamps / front end-outline marker lamp*	
	Front position (side) lamps incorporated in headlamp	
	Rear position (side) lamps/ rear end-outline marker lamp*	
	Stop lamps - One level of intensity (category S1)	
	Stop lamps - Two level of intensity (category S2)	
	Stop lamps – category S3	
2.1.2	End-outline marker lamp is intended to emit white/ red* light	N/A
2.1.3	Front <del>/ rear</del> position lamps intended to emit white <del>/ selective-yellow/ red</del> * light	Complies
2.1.4, 2.2.5	In case of S3 stop lamp, it will be mounted inside / outside* of the vehicle	N/A
2.2.1	Geometrical mounting position is as vehicle specification, use test jig where applicable	Complies
3.	VISUAL INSPECTION Markings	
3.1	Trade name / trade mark* of maker marked clearly, legibly and indelibly	Complies
3.2	Category of filament lamps / light source module specific identification code* marked clearly, legibly and indelibly (N/A for non-replaceable light sources)	N/A
3.3	Drawings shows sufficient space for approval markings and additional symbols	Complies

Report/Job Number: KSL229881(5619) Page 3 of 10 Jan-1

da

broval Aut



Paragraph	Requirement	Complies (Yes,No,N/A)
Į		
3.4	In case of lamps with non-replaceable light sources or light source	
	module, rated voltage and rated wattage	Complies
3.5	If rated voltage is other than 6V, 12V, 24V then secondary design	
	voltage is marked	N/A
3.6	Light source module	
3.6.1	Trade name / trade mark* of maker marked clearly, legibly and indelibly	N/A
3.6.2	Identification code of the module start with "MD" followed by the	
	approval numbers without the E in a circle marked clearly, legibly and	
	indelibly	N/A
3.6.3	Rated voltage and rated wattage marked	N/A
4.2.2	Additional symbols	
	Front position lamps "A"/ Rear position lamps "R"/ Stop	
	lamps "S1" or "S2" or "S3" / both Rear position and stop lamps "R-S?"*	Complies
		Complice
4.2.2.5	Position lamps with visibility angles asymmetrical about the reference	
7.2.2.0	axis, marked with horizontal arrow towards the outside	Complies
		complies
4.2.2.6	Lampa may be used as assembly of two lampa marked with "D"	N/A
4.2.2.0	Lamps may be used as assembly of two lamps marked with "D"	N/A
4007		[]
4.2.2.7	For lamps with reduced light distribution marking with vertical arrow	
	directed downward (installed less than 750mm from ground, verified up	
	to an angle of 5 degrees downward)	N/A
		[]
4.2.4	Approval mark and symbols of lamp clearly legible and indelible even	Gås
	Report/Job Number: KSL2	
		Page 4 of 10 Jan-1
		F
		Poproval Au



Paragraph	Requirement	Complies (Yes,No,N/A)
	when mounted on the vehicle (acceptable if concealed only by hood or trunk)	Complies
4.3.2.1	Grouped/combined/reciprocally incorporated* lamps comply with all relevant regulations, may have a single approval mark	Complies
4.3.2.1.2	No part of the Grouped/combined/reciprocally incorporated* lamps can be removed without at the same time removing the approval mark	Complies
4.3.2.2.2	Grouped/combined/reciprocally incorporated* lamps identification symbols for each functions are clearly identified	Complies
5.	GENERAL SPECIFICATIONS	
	Grouped <del>/combined/reciprocally incorporated</del> * with other lamps, all functions meet relevant regulations	Complies
5.2	Lamps designed and constructed to ensure that their performance under normal conditions of use of this regulation notwithstanding vibrations, will meet the requirements	Complies
5.5.5	Rear(side) position lamps reciprocally incorporated with a stop lamp shall be either:	
	Part of a multiple light source arrangement OR incorporate a failure monitoring system for that function:	N/A N/A
5.6.1	Light source module can be fitted only with original parts and in the correct position	N/A
5.6.2	Light source module is tamperproof	N/A

Report/Job Number: KSL229881(5619) Page 5 of 10 Jan-11

Poroval Aut



roval AV

Paragraph	Requirement	Complies (Yes,No,N/A)
6.1	Single lamp contains more than one light source, having the same function:	Complies
	Test with one light source failed	Complies
	(Light source arrays connected in series are considered a single lamp)	<u>·</u>
6.2.4.1	Minimum intensity complies throughout the fields defined in annex 1	Complies
6.2.4.2	For reciprocally incorporated rear position and stop lamps, ratio of light	
	intensity with rear position only/both filaments lit exceeds 5:1 at the light	
	distribution table pass through $\pm 5^{\circ}$ V and $\pm 10^{\circ}$ H field.	
	(for dual intensity stop lamps, check at 'night' condition only)	N/A
6.4	For dual intensity stop lamps, switching time for 'night time' condition to	
	reach 90% of measured intensity does not exceed that of the 'daytime' condition	N/A
7.1	All measurement made with colourless standard filament lamps	N/A
7.1.2	OR non-replaceable light source module with <del>6.75V/</del> 13.5V/28.0V*	Complies
7.1.3	OR special power supply requested by manufacturer	N/A
7.2-7.3	Others:	N/A
7.4	Limits of apparent surface in the direction of the reference axis defined	Complies
7.6	In case of category S3 stop lamps mounted inside of vehicle, the	
	position is as specified in the drawing and tests conducted through	
	sample window plate(s)	N/A
Annex 4	Trichromatic co-ordinates of white light are within limits:	
	$0.310 \le x \le 0.500$ , $y \le 0.150 + 0.640x$ ,	
	y ≥ 0.050 + 0.750x , 0.382 ≤y≤ 0.440	
	1) x= 0.3987, y= 0.3824	Complies
	Report/Job Number: KSL2	29881(5619) Page 6 of 10
		20-Ja



Paragraph	Requirement	Complies
	·	(Yes,No,N/A)

2) x=0.3904, y= 0.3722

Annex 3, The luminous intensities measured after one minute and after 30

4.3 minutes of operation shall comply with the minimum and maximum requirements

	HV		Ratio	
	After 1 minutes	After 30 minutes		
Sample No 1	66.6	63.8	1.044	
	Maximum value	at 1 minute : 1.044*7	2.115= 75.288	Complies
Sample No 2	74.17	72.42	1.024	
	Maximum value at 1 minute : 1.024*80.110=82.033			Complies

### Table of photometric requirements

Category	Minimum intensities cd		Maximum values cd when used as		
				Lamp	Total for the
	HV	Defined	single Iamp	(single)	assembly of two
		field	iamp	marked "D"	lamps
Front position (side) lamps/					
front end-outline marker	4	0.05	60	42	84
lamp					
Front position (side) lamps	4	0.05	100		
incorporated in headlamp	4	0.05	100	-	-
Rear position (side) lamps/	4	0.05	12 <sup>1)</sup>	8.5	17
rear end-outline marker lamp	4	0.05	12	0.0	17
Stop lamps	60	0.3	185	130	260
S1(Steady)	60	0.5	100	130	200
S2(Variable)	60	0.3	521	365	730
S3(Steady)	25	0.3	80	55	110
S4(Variable)	25	0.3	114	80	160

1) Reciprocally incorporated with stop lamps max 60cd shall be permitted below 5° below horizontal plane

Report/Job Number: KSL229881(5619) Page 7 of 10 F

Proval A



Paragraph

Requirement

Complies (Yes,No,N/A)

### TEST RESULTS

# Photometry:

	Test voltage(V):		28.00	28.00	
Test current(A):			0.027	0.028	
Point	Min	Мах	Sample #1	Sample #2	Remark
10U-5L	0.80	84.00	14.340	10.340	
10U-5R	0.80	84.00	15.770	12.100	
5U-20L	0.40	84.00	10.100	13.430	
5U-10L	0.80	84.00	19.410	30.040	
5U-V	2.80	84.00	21.710	42.720	
5U-10R	0.80	84.00	25.990	52.310	
5U-20R	0.40	84.00	18.810	31.890	
H-10L	1.40	84.00	67.240	61.530	
H-5L	3.60	84.00	63.240	76.050	
H – V	4.00	84.00	63.800	72.420	
H-5R	3.60	84.00	70.070	77.380	
H-10R	1.40	84.00	70.010	75.600	
5D-20L	0.40	84.00	18.700	19.500	
5D-10L	0.80	84.00	33.590	32.860	
5D-V	2.80	84.00	34.940	32.590	
5D-10R	0.80	84.00	34.030	29.400	
5D-20R	0.40	84.00	20.490	14.450	
10D-5L	0.80	84.00	13.850	10.530	
10D-5R	0.80	84.00	14.030	9.930	
Defined field min ~ max	0.05	84.00	0.069 ~ 72.115	0.181~80.110	





Paragraph

Requirement

Complies (Yes,No,N/A)

# TEST RESULTS

# One light source failure

Photometry:

Test voltage(\	/):		28.00	28.00	
Test current(A	A):		0.026	0.027	
Point	Min	Max	Sample #1	Sample #2	Remark
10U-5L	0.80	84.00	11.070	7.685	
10U-5R	0.80	84.00	12.800	8.750	
5U-20L	0.40	84.00	7.258	13.410	
5U-10L	0.80	84.00	14.830	21.990	
5U-V	2.80	84.00	17.900	25.690	
5U-10R	0.80	84.00	22.840	22.610	
5U-20R	0.40	84.00	17.580	11.340	
H-10L	1.40	84.00	45.330	44.120	
H-5L	3.60	84.00	49.930	40.580	
H – V	4.00	84.00	53.010	44.590	
H-5R	3.60	84.00	55.870	42.860	
H-10R	1.40	84.00	55.500	30.800	
5D-20L	0.40	84.00	12.440	18.820	
5D-10L	0.80	84.00	23.230	25.370	
5D-V	2.80	84.00	26.190	20.680	
5D-10R	0.80	84.00	25.450	13.290	
5D-20R	0.40	84.00	16.180	5.933	
10D-5L	0.80	84.00	14.050	6.826	
10D-5R	0.80	84.00	14.200	6.805	
Defined field min ~ max	0.05	84.00	0.091~57.598	0.178 ~ 46.327	



Paragraph	Requirement	Complies
		(Yes,No,N/A)

# Boundaries of apparent surface:

Boundary	Distance from H=V=0°
Up	19 mm
Down	19 mm
Left	45 mm
Right	45 mm









# Annex 1 – E-mark photo







### **TEST REPORT: Daytime Running Lamps** Regulation 87.00 (Revision 2 Corr 2)

REPORT/JOB NUMBER:	KSL229881(5619)	
TEST DETAILS		
Location of Test	Shanghai Vehicle Inspection Centre	
Date of Test	10 January 2011	
VCA Representative	Sung-Wook Yoon	
Manufacturer's Representative	Mr. Wang	
Reason for Test	New Approval	

MANUFACTURER DETAILS	
Manufacturer's Name	Dong Guan Jia Hong Auto Accessories Co., LTD.
Manufacturer's Address	YangKengTang Village DaLang Town, DongGuan City,
	GuangDong Province, P.R.China
Model Type & description	JS-11303(Grouped lamp)
Category	RL for daytime running lamp
	· · · · · · · · · · · · · · · · · · ·


CONCLUSION

The above mentioned component was tested in accordance with ECE Regulation 87.00 Daytime Running Lamps was found to comply in all respects

Signature:

Name: Sung-Wook Yoon Position: Type Approval Engineer Date: 10 January 2011

LIST OF ANNEXES			
ANNEX	No of PAGES	SUBJECT	
1	1	E-mark photo	
2	-	-	
3	-	-	
4	-	-	





### TEST SPECIFICATION AND WORST CASE RATIONALE

Grouped lamp with front position lamp and daytime running lamp. 12V and 24V can be used. Test was done using 24V for worst case.

# Tests required (if more than one is applicable)Required tests depend on R87.00

# MANUFACTURER'S DOCUMENTATION

Manufacturer's documentation is complete and reflects the agreed specification for the component tested and covers all variants and versions agreed in the worse case rationale

Yes

### FACILITY AND EQUIPMENT CHECKS

 Generic Risk assessment followed Insert RA identifier here
 OR Specific Risk assessment completed and stored in electronic job folder
 Facilities and test equipment are appropriate Brief description of test equipment: See below table 3
 Calibration certificates checked and valid, recorded in the following table

Equipment	Make/Type/Serial No.	Calibration date
Photometric	GO-H 1300	2010.02.24.
Colour test equipment	Spectra Richard Photometer /	2010.02.24.

1980B-SC





oroval Aut

Paragraph	Requirement	Complies
		(Yes,No,N/A)
4.	VISUAL INSPECTION Markings	
4.1	Trade name /-trade mark* of maker marked clearly, legibly and indelibly	Complies
4.2	Category of filament lamps / light source module specific identification code* marked clearly, legibly and indelibly (N/A for non-replaceable light sources)	N/A
	Drawings shows sufficient space for approval markings and additional symbols	Complies
4.3	In case of lamps with non-replaceable light sources or light source module, rated voltage and rated wattage	Complies
4.5	Light source module	
4.5.1	Trade name / trade mark* of maker marked clearly, legibly and indelibly	N/A
4.5.2	Identification code of the module starts with "MD" followed by the approval marking without the circle. This marking must be clear and indelible	N/A
4.5.3	Rated voltage and rated wattage marked	N/A
4.6.	Lamps operating at voltages other than the nominal rated voltages of $\frac{1}{2}$ , 12 V or 24 V respectively, by the application of an electronic light source control gear being not part of the lamp, must also bear a marking denoting the rated secondary design voltage.	Complies
4.7.	An electronic light source control gear being part of the lamp but not included into the lamp body shall bear the name of the manufacturer and its identification number[R87s8-14].	N/A
5.	COMPOSITION OF THE APPROVAL MARK	
5.2.1	The approval mark shall consist of: an international approval marking, comprising:	Complies
5.2.1.1.	a circle surrounding the letter "E" followed by the distinguishing number of the country which has granted the approval 2/, [R87s9-15]	Complies
5.2.1.2.	an approval number Report/Job Number: KSL2	<b>Complies</b> 29881(5619) Page 3 of 9



Poproval Aut

Paragraph	Requirement	Complies (Yes,No,N/A)
5.2.2.	the additional symbol "RL".	Complies
5.2.3.	The two digits of the approval number which indicate the series of amendments in force at the time of issue of the approval, may be marked close to the above additional symbols.	Complies
5.3 5.3.1	ARRANGEMENT OF THE APPROVAL MARK Independent lamps Annex 2, figure 1, to this Regulation gives an example of arrangement of the approval mark with the above-mentioned additional symbols	N/A
5.3.2	Grouped, combined or reciprocally incorporated lamps	Complies
5.3.3.	Lamps reciprocally incorporated with other lamps, of which the lens may also be used for other types of devices The provisions laid down in paragraph 5.3.2. above are applicable.	N/A
6. 6.2.	GENERAL SPECIFICATIONS Daytime running lamps shall be so designed and constructed that in normal use, despite the vibration to which they may then be subjected, they continue to function satisfactorily and retain the characteristics prescribed by this Regulation	Complies
6.3.	Light source module	N/A
6.3.1.	The design of the light source module(s) shall be such that even in darkness the light source module(s) can be fitted in no other position, but the correct one.	N/A
6.3.2.	The light source module(s) shall be tamperproof[R1A1-16].	N/A
6.4	Daytime running lamps, which are reciprocally incorporated with another function, using a common light source, and designed to operate permanently with an electronic light source control gear to regulate the intensity of the light emitted, are permitted[R87s8-17].	N/A
7. 7.1	INTENSITY OF LIGHT The luminous intensity of the light emitted by each lamp shall not be less than 400 cd in the axis of reference.	Complies
7.2.	Outside the reference axis and within the angular fields defined in the arrangement diagram in Annex 7 to this Regulation, the intensity of the light emitted by each lamp must:	Complies
	Report/Job Number: KSL2	Page 4 of 9 20-Jan-1



Paragraph		Requirement			
7.2.1	In each direction of light distribution re than the minimum percentage specif	, be not less plied by the	Complies		
7.2.2.	not exceed 1,200	cd in any direction	the lamp is visible.		Complies
7.3			ed in the diagram in A t be less than 1.0 cd.		Complies
8.	APPARENT SUR The area of the app of the lamp shall be [R87s10-20] : <b>25.2</b> 0		Complies		
10.	TEST PROCEDU	RE			
10.2	In the case of a sy being part of the la colorimetric, shall voltage of 6.75 V,	N/A			
Annex 4	Trichromatic co-o 0.310 ≤ x ≤ 0.500 y ≥ 0.050 + 0.750 1) x= 0.3987, y= 0 2) x=0. 3904, y= 0		Complies		
Annex 3, 4.3			after one minute and a ith the minimum and r		
		HV Ratio			]
		After 1 minutes	After 30 minutes		
	Sample No 1	865.000	709.300	1.220	1
		Maximum va	lue at 1 minute : 725. =885.690	975*1.220	Complies
	Sample No 2	769.000	633.200	1.214	
		Maxi	mum value at 1 minut 692.896*1.186=841		Complies
11.	HEAT RESISTAN	ICE TEST	Report/	/Job Number: KSL2	229881(5619) Page 5 of 9



Paragraph	Requirement	Complies (Yes,No,N/A)
11.1	The lamp must be subjected to a one-hour test of continuous operation following a warm-up period of 20 minutes. The ambient temperature shall be 23°C+ 5°. The filament lamp used shall be a filament lamp of the category specified for the lamp, and shall be supplied with a current at a voltage such that it gives the specified average power at the corresponding test voltage. However, for lamps equipped with non-replaceable light sources (filament lamps and other), the test shall be made with the light sources present in the lamp, in accordance with paragraph 10.2. of this Regulation.	Complies
11.2.	Where only the maximum power is specified, the test shall be carried out by regulating the voltage to obtain a power equal to 90% of the specified power. The specified average or maximum power referred to above shall in all cases be chosen from the voltage range of 6, 12 or 24 V at which it reaches the highest value; for lamps equipped with non- replaceable light sources (filament lamps and other) the test conditions set in paragraph 10.2. of this Regulation shall be applied.	N/A
11.3	After the lamp has been stabilized at the ambient temperature, no distortion, deformation, cracking or colour modification shall be perceptible. In case of doubt the intensity of light according to paragraph 7. above shall be measured. At that measurement the values shall reach at least 90% of the values obtained before the heat resistance test on the same device.	Complies





Paragraph

Requirement

Complies (Yes,No,N/A)

### **TEST RESULTS**

	Photometry:				
Test voltage(V): Test current(A):		est voltage(V): 28.00		28.00	
			0.197	0.195	
Point	Min	Мах	Sample #1	Sample #2	
10U-5L	80	1200	156.600	89.400	
10U-H	80	1200	157.300	90.700	
10U-5R	80	1200	162.900	97.800	
5U-20L	40	1200	124.400	113.200	
5U-10L	80	1200	237.300	231.500	
5U-V	280	1200	337.300	329.400	
5U-10R	80	1200	306.300	407.200	
5U-20R	40	1200	204.800	262.700	
H-20L	100	1200	331.400	267.700	
H-10L	280	1200	681.100	514.900	
H-5L	360	1200	694.900	644.500	
H-V	400	1200	709.300	633.200	
H-5R	360	1200	671.100	647.200	
H-10R	280	1200	707.900	691.600	
H-20R	100	1200	398.500	371.100	
5D-20L	40	1200	184.900	172.000	
5D-10L	80	1200	300.000	298.300	
5D-V	280	1200	284.500	320.900	
5D-10R	80	1200	258.600	273.900	
5D-20R	40	1200	154.300	132.700	
10D-5L	80	1200	122.800	94.000	
10D-H	80	1200	122.300	87.500	
10D-5R	80	1200	123.200	83.200	
Min-Max	-	1200	78.494~725.975	52.093~692.896	

Report/Job Number: KSL229881(5619) Page 7 of 9 Page 7 of 9

da

oroval Aut



Paragraph

Requirement

Complies (Yes,No,N/A)

# **TEST RESULTS**

# One light source failure

Photometry:

Test voltage(V):			Test voltage(V): 28.00	
Test current(A):		0.196	0.197	
Point	Min	Max	Sample #1	Sample #2
10U-5L	80	1200	93.000	92.900
10U-H	80	1200	96.100	95.530
10U-5R	80	1200	105.800	81.310
5U-20L	40	1200	60.740	91.400
5U-10L	80	1200	121.100	171.100
5U-V	280	1200	284.700	290.700
5U-10R	80	1200	178.800	268.300
5U-20R	40	1200	137.700	169.400
H-20L	100	1200	144.700	243.800
H-10L	280	1200	350.200	451.100
H-5L	360	1200	385.500	503.800
H-V	400	1200	406.400	489.600
H-5R	360	1200	432.200	512.400
H-10R	280	1200	420.200	492.100
H-20R	100	1200	262.500	244.900
5D-20L	40	1200	98.100	204.600
5D-10L	80	1200	180.600	346.400
5D-V	280	1200	284.000	307.400
5D-10R	80	1200	195.800	262.900
5D-20R	40	1200	125.200	110.600
10D-5L	80	1200	108.600	94.800
10D-H	80	1200	106.900	83.300
10D-5R	80	1200	109.100	84.000
Min-Max	-	1200	43.513~436.527	45.546~518.103

Report/Job Number: KSL229881(5619) Page 8 of 9

oroval AU



Paragraph	Requirement	Complies
		(Yes,No,N/A)

# Boundaries of apparent surface:

Boundary	Distance from H=V=0°
Up	19 mm
Down	19 mm
Left	45 mm
Right	45 mm







# Annex 1 – E-mark photo



